
Classic Single Post Lift CL1P-FL







Classic Single Post CL1P-FL

The Classic Single post Lift model CL1P-FL is designed with a 24V safety voltage control system, mechanical self-lock, and manual control safety released on classic innovative technology. The Classic Single Post features an innovative design with a single-column And its single point lock release. This lift will get the job done with a convenience that is unmatched. It's so easy to operate, using the Classic motor Power Unit.



Classic Single Post Lift CL1P-FL

- Capacity: 2500kg
- 24V control system make sure the safety operation
- Fabric chain cover protects the cylinder and makes lift in good appearance.
- High strength gear and rack, more stable and safe.
- Lifting arm with screw-up holding pads makes it easy and quick to adjust the height and 3" extension adaptors.
- Two levels of security system, with chain protection cover to prevent to take off it.
- Fixed one-column design, adjustable arms
- Mechanical Self-Lock, manual lock release safety device makes a more convenient operation.
- Self-lubricating UHMW Polyethylene sliders and bronze bush, maintenance-free, trouble-free.
- Height limited switch protects the cylinder in long service life.

Classic Single Post CL1P-FL Specification

Model Classic CL1P-FL

Lifting Capacity

Lifting Time

Lifting Height

Overall Height

Overall Width

Minimum Pad Height

Gross Weight

Motor

Single Post Lift

2500kg (6,000 lbs)

39 Seconds

A 1825-1960mm (71 7/8" – 77 1/8")

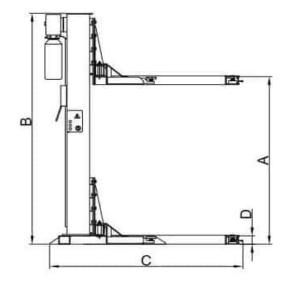
B 2766mm (108 7/8")

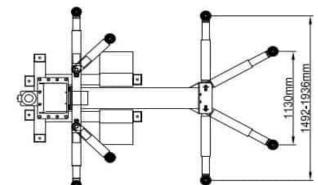
C 2295mm (90 3/8")

D 105mm (4 1/8")

745Kg (1,642lbs)

3.0HP





Shipping Information

