
CLASSIC CL4500XH
Extra High
2 Post 4.5 Tonne
Clearfloor Hoist

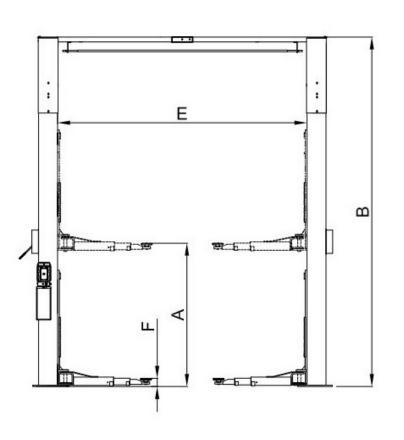


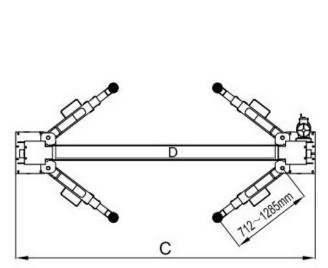


CLASSIC CL4500XH

- The CLASSIC CL4500XH is a new extremely high lifting 2 post lift. Lifting height up to 2000mm (not included the extension adapters). Two pieces columns and top beam make the installation and shipment to be simple.
- The CL4500XH has used the extremely long carriages as CL4500, the carriages are 2 times longer than most of the carriages of our competitor's products.
- 4500kg (10,000 lbs) Capacity.
- Dual Direct-drive cylinders, designed and made on a high standard, with high-quality oil seals.
- Aero cable used for synchronization.
- Single-point safety release, and dual safety design.
- 4 three-stages arms are suitable for more vehicles.
- 2 pieces of columns structure allow height-adjustable installation.
- Automatic arms restraints.
- Self-lubricating UHMW Polyethylene sliders and bronze bush.
- Overhead safety shut-off device.
- Detachable foot guard and tool trays.
- Adjustable double screw lift pads are included with the Classic CL4500XH
- Warranty:
- 1 Year Warranty on electrical and hydraulics including Hoist Rams / 5-year structural warranty.
- · Registered with Worksafe

CLASSIC CL4500XH SPECIFICATIONS





Model

Lifting Capacity

Lifting Time

Lifting Height

Overall Height

Overall Width

Drive-Thru Clearance

Width Between Columns

Minimum Pad Height

Gross Weight

Motor

CLASSIC CL4500XH

4500kg (10,000 lbs)

61 Seconds

A 2000-2229mm

B 4035/4313mm

C 3666mm

D 2710mm

E 3000mm

F 90 mm

803Kg

3.0HP